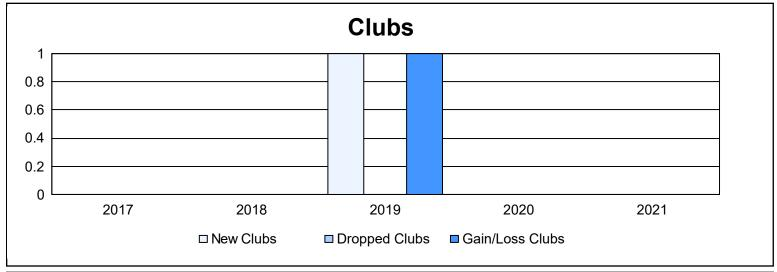
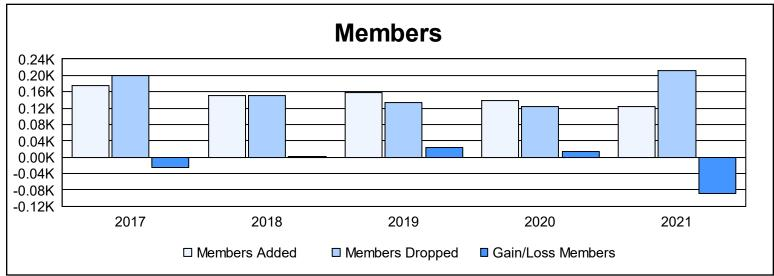
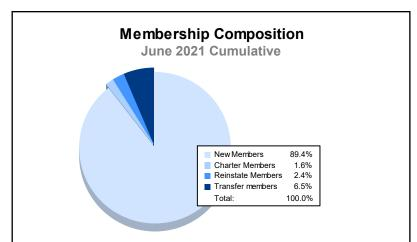
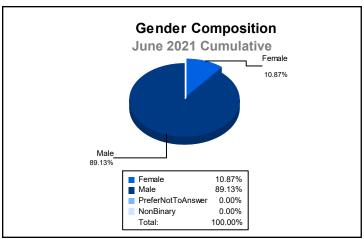
District 102 E As of June 2021 Cumulative

Year	New Clubs	Dropped Clubs	Gain/ Loss Clubs	New Members	Charter Members	Reinstate Members	Transfer Members	Total Member Added	Total Members Dropped	Gain/ Loss Members
2016-2017	0	0	0	152	4	10	8	174	199	-25
2017-2018	0	0	0	135	3	6	7	151	150	1
2018-2019	1	0	1	116	36	1	4	157	134	23
2019-2020	0	0	0	120	2	8	8	138	125	13
2020-2021	0	0	0	110	2	3	8	123	211	-88
Average	0	0	0	127	9	6	7	149	164	-15









MBR0065 Page 2 of 2 6/7/2022 2:06:28PM